
### **Computer Lab**


# Do's

- 1. Be regular in the Lab.
- 2. Maintain Silence.
- 3. Know the theory behind the practical before coming to Lab.
- 4. Save your programme using separate folder in separate drives except C drive.
- 5. Learn and remember all the shortcut keys.
- 6. After completion of the Practical, shut down the Computer System properly.
- 7. Arrange the chairs properly before leaving the Lab.

# Don'ts

- 1. Don't get panic if you don't get Output.
- 2. Don't play games in the Lab.
- 3. Don't delete any file from the Computer.
- 4. Don't change any settings of the Computer System.
- 5. No food and beverages are allowed in the Lab.
- 6. While performing Practicals, use of Internet is Prohibited.
- 7. Don't bring your bags or accessories in the Lab.







#### **Fine Arts Lab**




#### **Mathematics Lab**





### Psychology Lab



# **Sports Room**




#### Health Centre













#### Halls/Centres/Conference Room



### Lawns/Playground




















Canteen



# Faculty House



# College Wi-Fi

